### The Comprehensive and Progressive Agreement for Trans-Pacific Partnership (CPTPP) Mini-Trade Reports



#### ........ . . . . . . . •••• .... •• •••• •• . . . $\bullet \bullet \bullet$

### ABOUT

### APF Canada's CPTPP Mini-Trade Report: VIETNAM

- Building on our recent report, <u>The Impact of the CPTPP on Trade between</u> <u>Canada and the Asia Pacific</u>, this mini-report focuses on Vietnam – one of the seven 'AP7' economies (signatories to the CPTPP) in the Asia Pacific.
- This report explores the CPTPP's benefits for Canada's merchandise and  $\bullet$ service trade relations with Vietnam at the national and sub-national level in the five years post-CPTPP ratification (from 2019 to 2023), with 2018 data for context. The report also identifies future trade opportunities for Canadian firms interested in expanding their presence in Vietnam.
- Canada ratified the CPTPP in December 2018 with Vietnam ratifying shortly after in January 2019.
- This is one of the six reports released by APF Canada in the first quarter  $\bullet$ of 2025 - the other reports were focused on <u>Singapore</u>, <u>Australia</u>, <u>Japan</u>, Malaysia, and New Zealand (excluding Brunei due to limited data).







# KEY TAKEAWAYS

- Vietnam-Canada merchandise trade grew by 76% from C\$7.9B in 2019 to C\$14B in 2023, led by an increase in Canadian imports, resulting in a widening Canadian trade deficit.
- Despite the decline in **services** trade during the pandemic, Canada-Vietnam services trade increased by 17% from C\$878M in 2019 to over C\$1B in 2023, led by the growth in Canadian exports, resulting in a positive trade balance for Canada.
- **Ontario** emerged as the primary beneficiary of Canada-Vietnam two-way merchandise trade, followed by British Columbia and **Quebec** as the second and third largest beneficiaries. In 2023, Ontario alone accounted for 60% of Canada-Vietnam merchandise trade.
- Key sectors with untapped trade opportunities in Vietnam for Canadian exporters include advanced manufacturing, agriculture, food and beverages, clean technology, information and communication technologies, and infrastructure.

### Key Statistics, 2023

**<u>GDP</u>** (PURCHASING POWER PARITY):

C\$2.03T

POPULATION:

100.4M

#### TOP FIVE <u>TRADE PARTNERS</u>:

China



United States

Japan

Hong Kong

Singapore



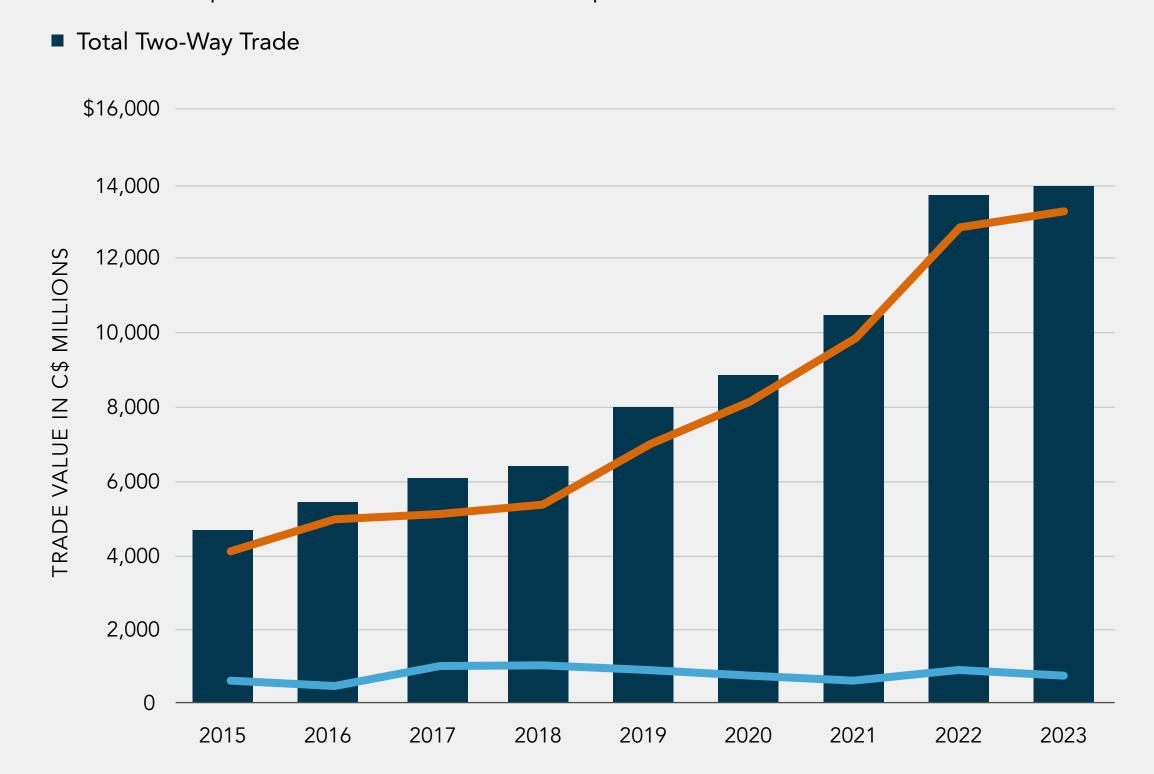
## MERCHANDISE TRADE

Vietnam is Canada's second-largest merchandise trade partner among the Asia Pacific members of the CPTPP. Since Vietnam's ratification of the CPTPP in January 2019, Canada-Vietnam two-way merchandise trade has grown by 76%, from around C\$8B in 2019 to over C\$14B in 2023 (Figure 1).

The growth, which was not negatively impacted by the pandemic, was predominantly driven by Canadian imports from Vietnam, leading to widening Canadian trade deficit.

#### Figure 1: Canada-Vietnam Two-Way Merchandise Trade, 2015-23

• Canadian exports to Vietnam • Canadian imports from Vietnam

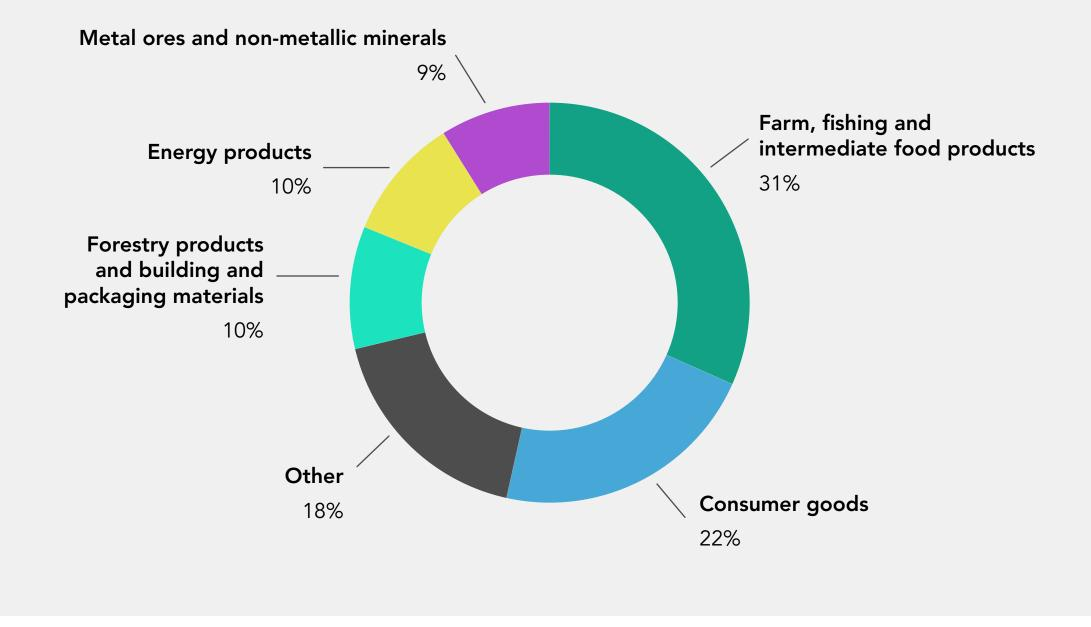


Source: Statistics Canada, 2024, Table 12-10-0171-01



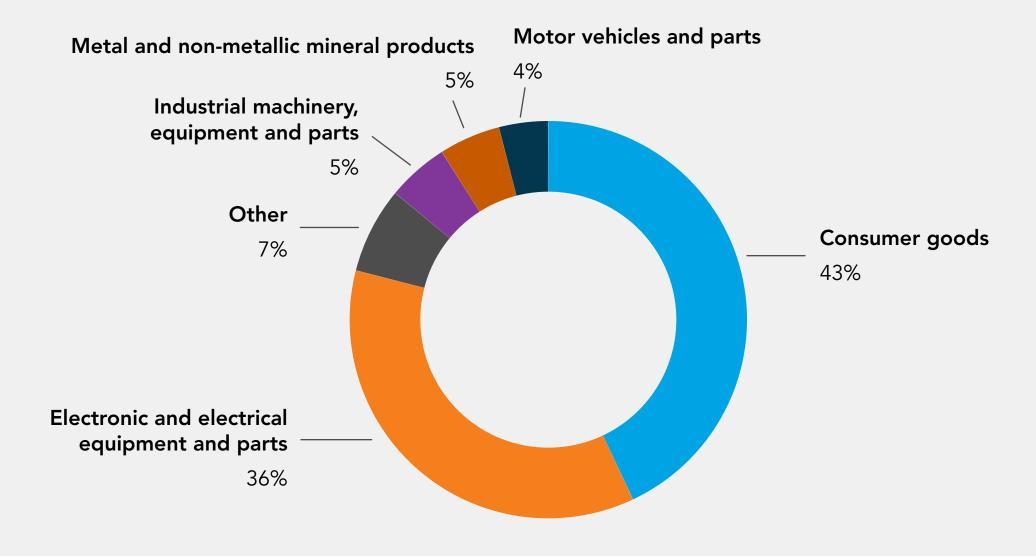


### **Figure 2:** Canada's Top Exports to Vietnam, 2019-23



Over the past five years, **Canadian exports** to Vietnam have on average decreased, from C\$960M in 2019 to C\$747M in 2023. Canada's major exports to the region were farm, fishing, and intermediate food products, which accounted for

After the CPTPP's ratification, approximately C\$1.2B, or 31.5% of Canada's total merchandise exports consumer goods and electronic and to Vietnam. Consumer goods were electrical equipment and parts were Canada's second-largest exports to Canada's primary imports from Vietnam, with around C\$22.2B in Vietnam, totaling around C\$843M and accounting for 22% of total consumer goods and approximately C\$18.3B in electronic and electrical trade (Figure 2).



### Figure 3: Canada's Top Imports from Vietnam, 2019-23

Source: Statistics Canada, 2024, Table 12-10-0171-01

equipment and parts. These two product categories accounted for almost 80% of Canada's imports from Vietnam in the last five years (Figure 3).

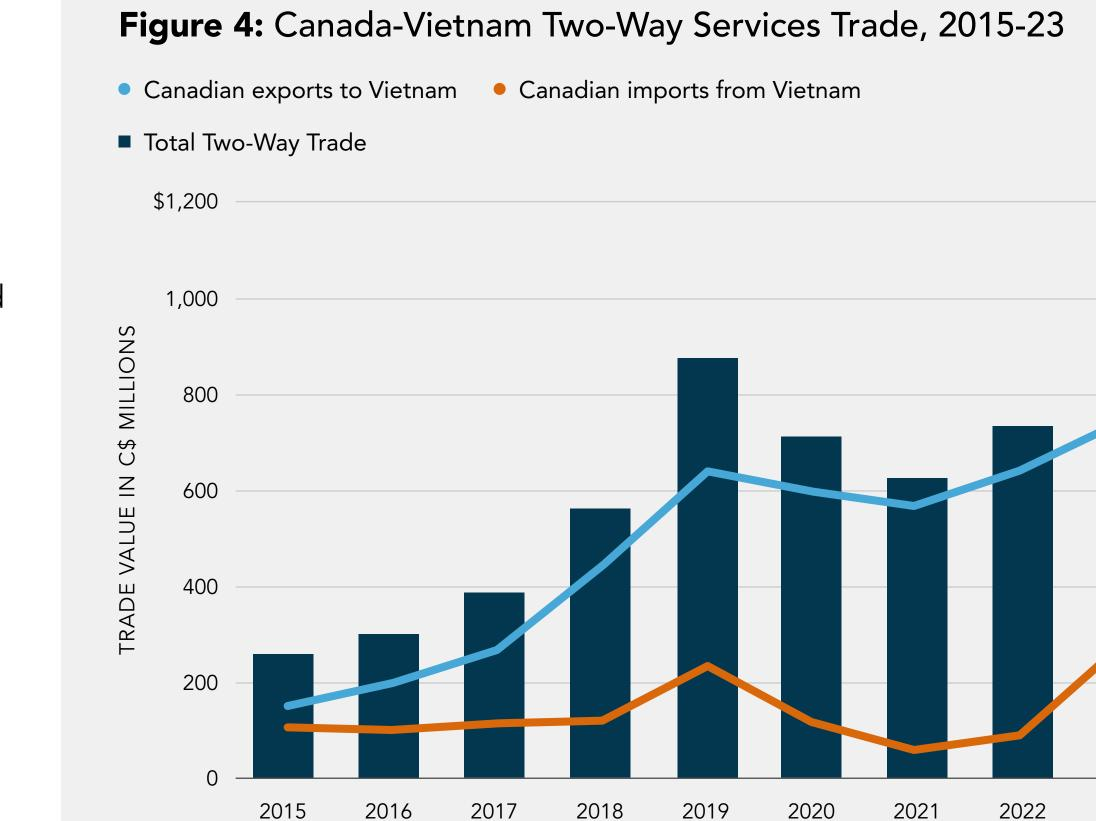




# **SERVICES TRADE**

Vietnam is ranked as Canada's fourth-largest services trade partner in the **region**, generating over C\$3.99B in bilateral services trade the last five years. While services trade declined during the pandemic, it rebounded in 2022 and by 2023 exceeded pre-pandemic growth levels, with over C\$1B generated by services trade that year (Figure 4).

In contrast to merchandise trade, two-way services trade between Canada and Vietnam over the last five years has been dominated by **Canadian services** exports to Vietnam (Figure 4), which accounted for about 80% of the total two-way services trade, leading to a Canadian trade surplus.



Source: Statistics Canada, 2024, Table 36-10-0007-01



2023




Since the ratification of the CPTPP, Canadian services exports to Vietnam have been driven by exports of Canadian travel services, which amounted to C\$2.8B, representing almost 89% of Canada's services exports to Vietnam. *Travel* has also dominated Canada's imports from **Vietnam**, with a value of C\$515M and accounting for 65% of the total imported services from Vietnam (Table 1). While the pandemic impacted travel services, leading to a drop in travel in 2021, 2023 travel services exceeded pre-pandemic levels for both *travel* imports and exports.



TABLE 1		
Services	Percentage of Total Service Exports to Vietnam, 2019-23	Percentage of Total Service Imports From Vietnam, 2019-23
Commercial	8%	29%
Travel	89%	65%
Transportation and government services	3%	5%

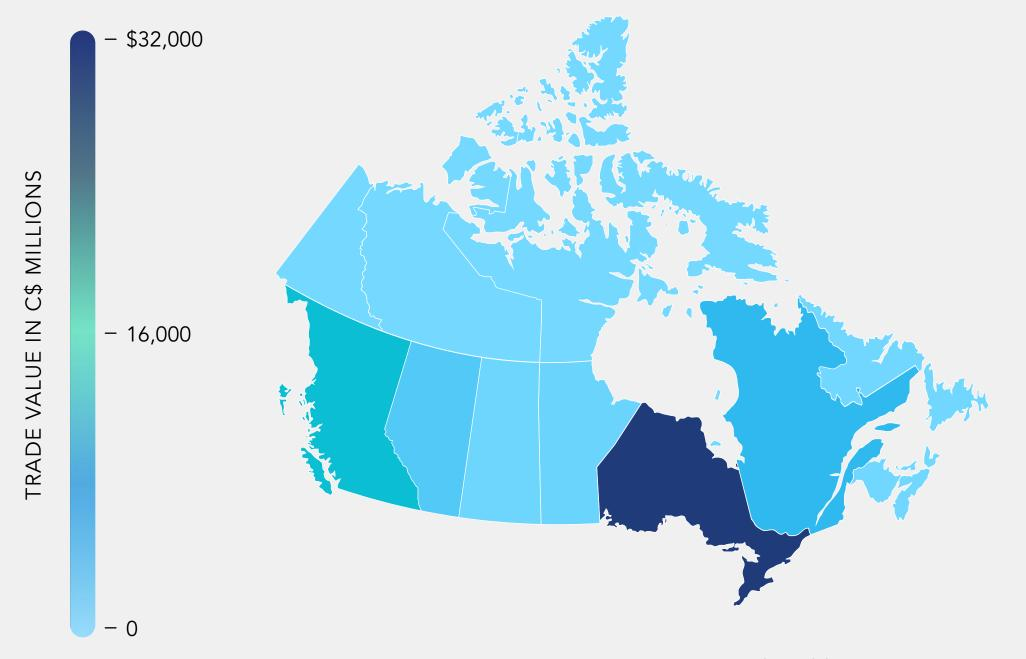
Source: Statistics Canada, Table 36-10-0007-01





# PROVINCES BENEFITING FROM CANADA-VIETNAM TRADE

Since CPTPP ratification, **Ontario** has been the main beneficiary of merchandise trade between Canada and Vietnam, accounting for 57% of Canada-Vietnam merchandise trade. **British Columbia** and **Quebec** ranked as the second and third largest beneficiaries, accounting for 23% and 10% of two-way trade, with **Alberta** and **Manitoba** rounding Vietnam's top five trade partners (Figure 5). **Figure 5:** Canadian Provinces Two-way Merchandise Trade with Vietnam, 2019-23



Source: Statistics Canada: Table: 12-10-0173-01

VIETNAM'S TOP FIVE PROVINCIAL PARTNERS:

**Ontario** C\$31,188M

British Columbia

C\$12,896M

**Quebec** C\$5,532M

Alberta C\$2,905M

Manitoba C\$899M

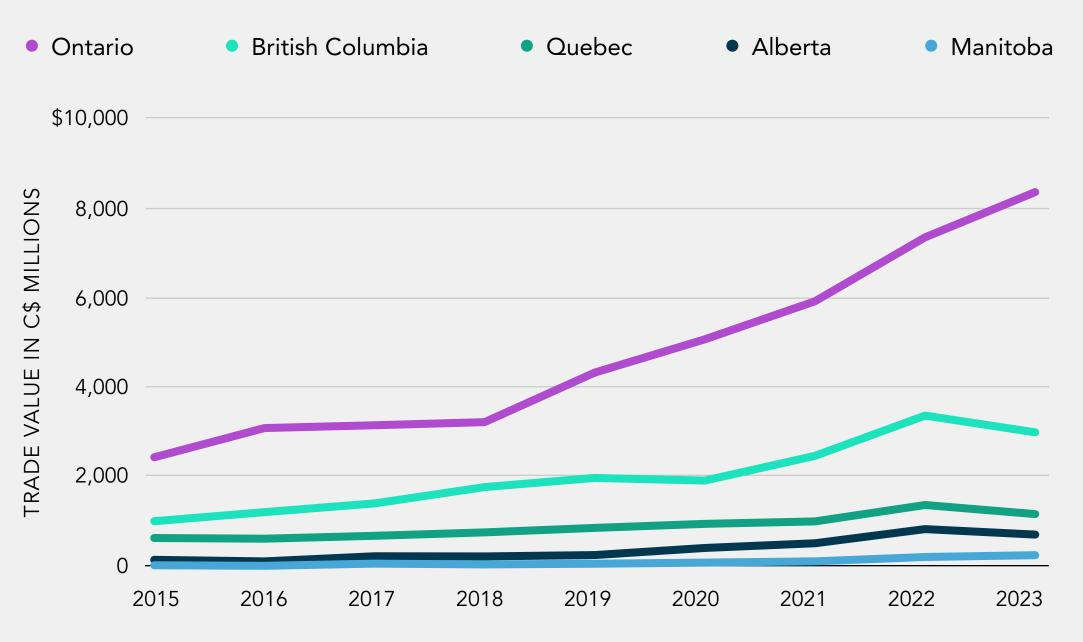




**Ontario's** trade with Vietnam has skyrocketed since CPTPP ratification, reaching nearly C\$8.4B in 2023, representing around 60% of Canada's total trade with Vietnam (Figure 6). Imports dominated Ontario's trade with Vietnam, accounting for over 97% (C\$30.5B) of the two-way trade from 2019 to 2023. Electronic and electrical equipment were Ontario's largest imports, accounting for over 46% of Ontario's imports from Vietnam in the past five years, while farm, fishing, and intermediate food products made up over half of Ontario's exports to Vietnam.

British Columbia and Quebec have imports grew steadily after the been key markets for Vietnamese CPTPP ratification, they declined in both provinces in 2023, driven products, with imports accounting for about 94% and 89% of their by a drop in British Columbia's and Quebec's imports of metals and two-way trade with Vietnam over the past five years. Although mineral products and consumer





#### **Figure 6:** Canadian Provinces Two-Way Trade with Vietnam,

goods from Vietnam. The declines in the two provinces' imports from Vietnam in 2023 can be attributed to lower commodity prices, driven by the easing of supply disruptions as global markets adjusted to Russia's invasion of Ukraine. Consumer goods made up over half of their imports from Vietnam. On the exports side, British Columbia's energy-related products accounted for nearly 40% of its exports to Vietnam, while Quebec's consumer goods made up 43% of its exports to Vietnam.


Source: Statistics Canada: Table: 12-10-0173-01







Alberta and Manitoba's trade with Vietnam has been largely import-driven since the CPTPP ratification. From 2019 to 2023, imports made up about 73% of Alberta's trade with Vietnam, led by *electronic and electrical equipment and parts*, which accounted for 42% of its total imports. In Manitoba, imports comprised around 90% of its trade with Vietnam, with *consumer goods* making up over 43% of its imports. *Consumer goods* were Alberta's main exports to Vietnam, while Manitoba primarily exported farm, fishing, and *intermediate food products*.



## TRADE OPPORTUNITIES



Since the ratification of the CPTPP, Vietnam-Canada two-way merchandise and services trade has grown significantly, benefitting from lower tariffs under the trade deal. According to Export Development Canada, there<br/>are still untapped opportunities forinformation and communication<br/>technologies, and infrastructure.Canadian exporters in Vietnam's<br/>key sectors, including advancedThe International Trade Centre's<br/>Export Potential Map highlights<br/>significant export opportunities

in Vietnam for Canadian products such as *coniferous wood*, *potassium chloride* (used as fertilizer), and *wheat and meslin*, with the export potential estimated at C\$162 million.

11





.....  $\bullet \bullet \bullet \bullet$ 

#### •• •••••• ..... . . . . . . . . . .... •• •••• • • • •• $\bullet \bullet \bullet$